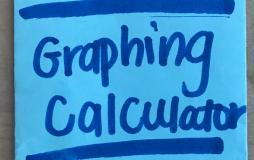
#### Warm-Up Instructions

- Please make sure you have a graphing calculator.
- Please take one piece of paper from the front table (by the door)
- If you have scissors, please put them on your desk.
- Wait for further instructions.

# Graphing Calculator Review

1/17/2017

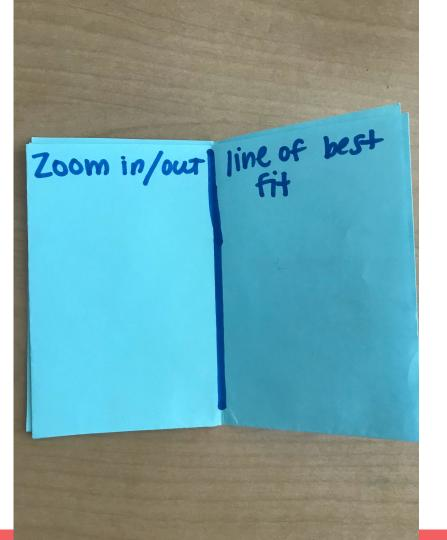
# **Create Graphing Calculator Books**

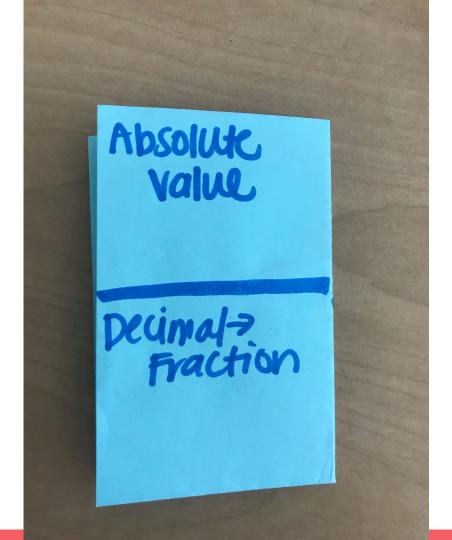


Name

Glear Memory Graph a line turn diagnostic Graph an inequality

scatter plot find the intersection of 2 lines





## **Put Titles in Graphing Calculator Books**

# **Complete Graphing Calculator Books With Your Group**

### Make sure at the end of class you can...

- Clear your memory
- Graph a line
- Graph an inequality
- Find the intersection of two lines
- Create a scatterplot
- Zoom In/Out
- Find the Line of Best Fit
- Find the Absolute Value
- Turn a Decimal into a Fraction

### **Last Minute Questions From You**